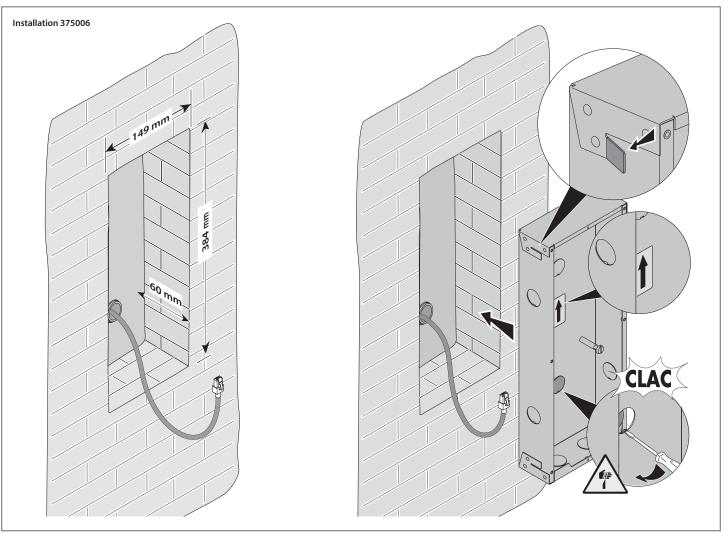
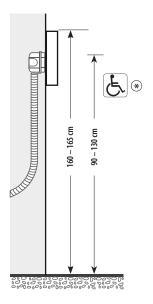


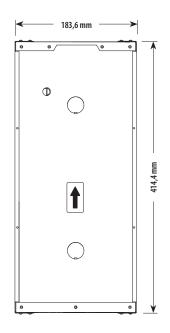
To ensure proper operation, the Fingerprint Reader must be installed in a location protected from rain.

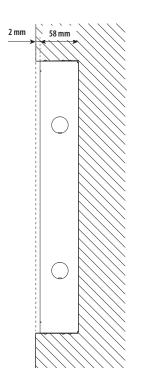


Dimensional data 375007

 $\begin{tabular}{ll} $*$ Recommended height, unless different regulations are specified. \end{tabular}$

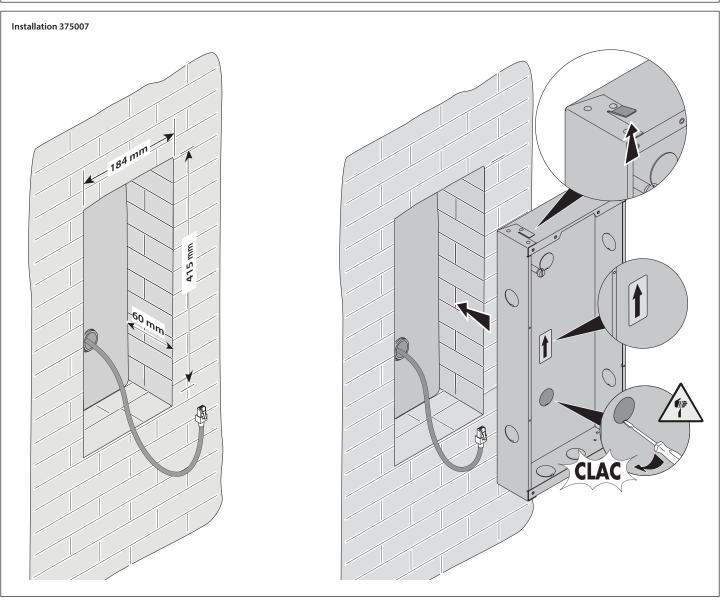






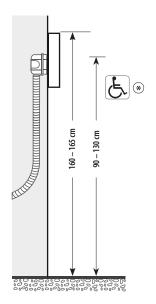


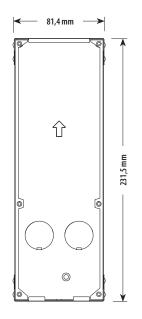
To ensure proper operation, the Fingerprint Reader must be installed in a location protected from rain.

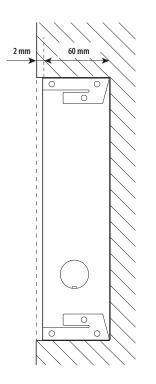


Dimensional data 375008

 $\begin{tabular}{ll} $*$ Recommended height, unless different regulations are specified. \end{tabular}$

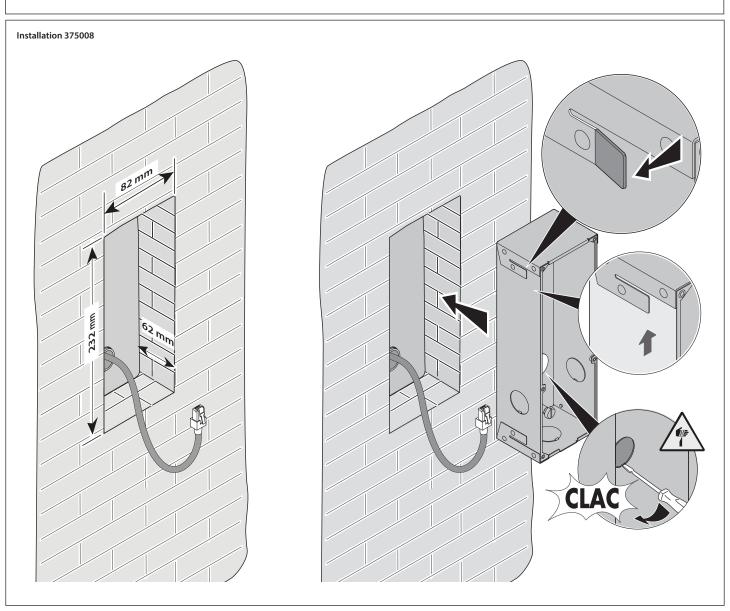






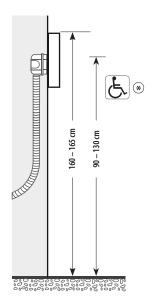


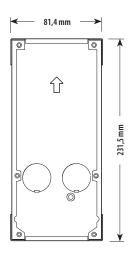
To ensure proper operation, the Fingerprint Reader must be installed in a location protected from rain.

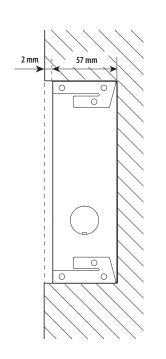


Dimensional data 375009

f * Recommended height, unless different regulations are specified.

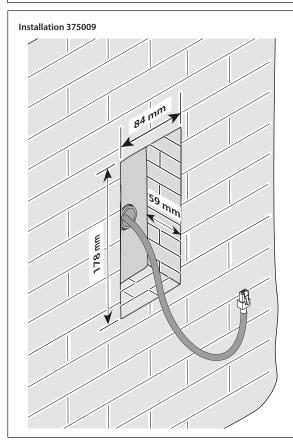


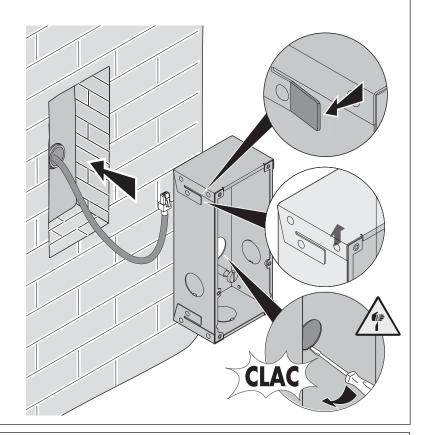






To ensure proper operation, the Fingerprint Reader must be installed in a location protected from rain.





Warnings and consumer rights



Read carefully before use and keep for future reference

Touching the units with wet hands is forbidden Using liquid cleaners or aerosols is forbidden Blocking the ventilation openings is forbidden Modifying the devices is forbidden Removing protective parts from the devices is forbidden

Installing the units near liquids and powders is forbidden Installing the units near heat sources is forbidden $\label{eq:loss_constraints} Installing \ \ the units near harmful gases, metal \ dusts \ or \ similar \ is \ forbidden$ Fastening the units on unsuitable surfaces is forbidden



Risk of devices falling because the surface on which they are installed collapses or inappropriate installationSwitch the power supply OFF before any work on the system

 $Caution: Installation, configuration, starting-up \ and \ maintenance \ must \ be \ performed \ exclusively \ by$ qualified personnel.



Check that the wall installation has been carried out correctly Lay out the wires respecting the standards in force Connect the power supply wires as indicated Use only the items indicated in the technical specifications for any system expansions