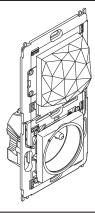


LIVING-LIGHT

Gateway +connected power outlet





Use

This pack enables you to create a connected installation in your home.

It can be used to control lighting, roller shutters and electrical equipment plugged into connected sockets:

- using your smartphone and the Home + Control app
- using voice assistants
- from the general control at the entrance to your home

Comprises:

• A Control socket (Zigbee relay/WiFi)

Installation in 1-gang box 40 mm deep (minimum), instead of a standard socket outlet. Screw fixing.

Connected socket which can be controlled by a wireless lighting control and/or remotely via your smartphone.

The socket can be used to measure instantaneous and total consumption of the connected device, which can be viewed on the Home + Control app.

One-piece mechanism (grid + mechanism).

- A wireless general control, used to control leaving home/coming home scenes involving lights, roller shutters and connected sockets.
- Fixes directly on the wall or screws onto a flush-mounting box. Multigang versions can be combined with other wiring accessories.
- Fits on a piece of furniture (movable).

Connection

Control socket

Terminal type: automatic
Terminal capacity: 2 x 2.5 mm²
Stripping length: 11 mm

Technical characteristics

- Mechanical characteristics

Control socket:

Protection against impacts: IK 04

Protection against solid bodies and/or liquids: IP 40 assembled product

General control:

Protection against impacts: IK 0.

Protection against solid bodies and/or liquids: IP 20 without rocker plate and plate $\,$

IP 40 for assembled product

- Material characteristics of control socket

Mechanism casing: PC

Halogen-free UV resistant

Self-extinguishing: $850^{\circ}\text{C}/30 \text{ s}$ for insulating parts holding live parts in place.

650°C/30 s for the other insulating components.

- Material characteristics of general control

Mechanism casing with grid: Fibreglass-reinforced (10%) PC

Halogen-free UV resistant

Self-extinguishing: 650°C/30 s

- Electrical characteristics of control socket

 Voltage:
 110/230 V∼

 Current:
 16 A

 Power:
 3680 W max.

 Frequency:
 50/60 Hz

 Standby consumption:
 0.1 mA

WiFi technology 2.4 GHz (13 channels) - IEEE 802.11 b/g/n **ZigBee radio technology** frequency: 2.4 GHz to 2.4835 GHz

Wireless mesh network, self-adaptive and secure (AES 128), conforming to standard

IEEE 802.15.4 (LR-WPAN)

Power level: < 100 mW

Range: 200 m of unobstructed space

 $10\,m\,recommended\,between\,products\,indoors$

| Designation | Cat. Nos. | |
|--|-----------|--|
| Connected relay socket. | | |
| Supplied complete with finishing plate and site protection | | |
| covers. | | |
| Equipped with a RESET button (hidden) used to return to | □ N4502C | |
| factory settings. | | |
| Additional wireless general control. | ■ 14502C | |
| Supplied complete with battery, finishing plate. | ETJ02C | |
| Equipped with an LED indicator (configuration) and a RESET | | |
| button (hidden) used to return to factory settings. | | |
| Repositionable self-adhesive fixings supplied. | | |

Silver

Anthracite



Gateway +connected power outlet

- Electrical characteristics of general control

Powered by a CR2032 - 3 V lithium battery (supplied)
Battery life: 8 years for 10 activations a day

ZigBee radio technology frequency: 2.4 GHz to 2.4835 GHz

Wireless mesh network, self-adaptive and secure (AES 128), conforming to standard

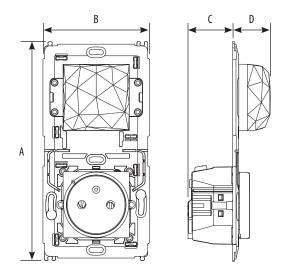
IEEE 802.15.4 (LR-WPAN)
Power level: < 100 mW
- Climate characteristics

Storage temperature: 0° C to $+45^{\circ}$ C Usage temperature: $+5^{\circ}$ C to $+45^{\circ}$ C

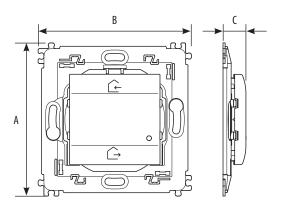
Standards and approvals

The undersigned, BTICINO, declares that the radio-electric equipment type (L/N/NT4502C) complies with directive 2014/53/EU.The full text of the EU declaration of conformity is available on the following website: www.bticino.it/red

Dimensions (mm)



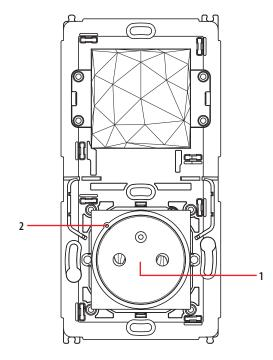
| A | В | C | D |
|-----|------|------|----|
| 145 | 70,5 | 29,5 | 25 |



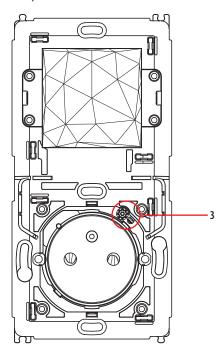
| A | В | (|
|----|----|----|
| 74 | 74 | 11 |

Operation

Front view



Front view without coverkey



Legend

- 1. 16 A connected socket outlet
 Extra built-in protection in the event of overloads of more than 16 A
- 2. LED indicator:
 - useful during installation
 - indicator function can be activated in the Home + Control app
- 3. RESET button: used to return to factory settings

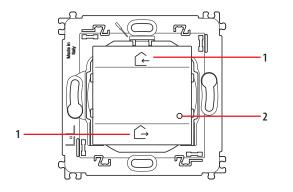




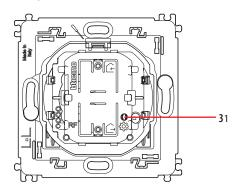
Gateway +connected power outlet

Operation

Front view



Front view without coverkey



Legend

- Arrival scenario when pressed at the top:
 By default, switches on the connected sockets
 Can be customised with the Home + Control app
- 2. LED indicator:
 - useful during installation
 - when pressed, burst flashes red if the battery power is low
- Leaving scenario when pressed at the bottom:
 By default, switches off all the lights in the installation
 Can be customised with the Home + Control app

Attention: The starter pack is pre-paired at the factory.

Never perform a factory RESET on the control socket and the wireless general control at the same time, as this may render them unusable.

Care

Clean the surface with a cloth.

Do not use acetone, tar-removing cleaning agents or trichloroethylene.

Resistant to the following products: Hexane (EN 60669-1), methylated spirit, soapy water, diluted ammonia, bleach diluted to 10%, windowcleaning products, preimpregnated wipes.

The plates must not be painted.

Caution: Always test before using special cleaning products.



Take care to recycle the battery appropriately.

RAEE/WEEE: bticino.com/disposal