DATA SHEET



PD-CE 360i/8 WAGO WINSTA

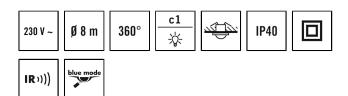
Item number

GTIN

EP10510786

4015120510786





Product description

- Presence detector with 360° field of detection for recessed ceiling mounting
- range of up to 8 m in diameter at a recommended installation height of 3 m (maximum height 5 m) for use in small rooms and passageways with natural lighting
- 1.5 m pre-assembled WAGO WINSTA® inlet and outlet
- 16 A high-performance relay (tungsten pre-contact)
- Default settings ensure immediate operability

Technical data

CE	МΕ	D A	
UC	NC	.KA	۱L

GENERAL	
Device category	Ceiling-mounted presence detector
Special product features	Simple programming using remote control with "blue mode" technology
User interface	IR remote control
Remote controllable	\checkmark
Conformity	CE, RoHS, WEEE
Warranty	5 years
ATTACHMENT	
Installation type	Recessed mounting
Installation position	Ceiling

Installation type	Recessed mounting
Installation position	Ceiling
Installation dimension	Installation depth: 67 mm, Ø 68 mm
Type of connection	Plug, Socket
Connector	WAGO WINSTA® MIDI Cod. A
Number of contacts	3
Length of cable	1,5 m

HOUSING	
Dimensions	Height/Depth 24 mm, Ø 82 mm
Weight	519 g
Material	UV-stabilised polycarbonate
Protection type	IP40
Permissible ambient temperature	-25 °C+50 °C
Relative humidity	5 - 93 %, non-condensing
Colour	Opal matt

ELECTRICAL VERSION		
Protection class	II	

Nominal voltage	230 V / 50 Hz
Power consumption	0,3 W
In-rush current	
in-rush current	800 A / 200 μs
SENSORS	
Detection angle	360°
Detection range diagonally	Ø 8 m
Detection range head-on	Ø 6 m
Detection range presence	Ø 4 m
Field of detection	up to 50 m²
Recommended installation height	3 m
Max. mounting height	5 m
Light measurement	mixed light
CONTROL	
Number of light channels	1
Push button input lighting	1
Push button input HVAC	-
Slave input	✓
Max. number of slave detectors	10
Mode	Semi-automatic, Fully automatic
Konstantlichtregelung	_
Channel 1	Lighting
Interface	Switching
Contact	make contact / non-floating
Switching capacity channel 1	230 V/50 Hz, 16 AX 2300 W/10 A (cos phi = 1) 1150 VA/5 A (cos phi = 0,5) 600 W LED
Push button input channel 1	✓

DATA SHEET



PD-CE 360i/8 WAGO WINSTA

Item number

GTIN

EP10510786 4015120510786

Switch-off delay channel 1	60 s30 min
Master/slave function	√

Manual override

yes

Accessories

Product designation	Item number	GTIN
PD-CE 360/8 Slave	EP10510748	4015120510748
PD-CE 360/24 Slave	EP10510755	4015120510755
ESY-Pen	EP10425356	4015120425356
REMOTE CONTROL MDi/PDi	EM10425509	4015120425509
Mobil-PDi/MDi-universal	EP10433993	4015120433993
FILTER 230 V	EP10426988	4015120426988
BASKET GUARD ROUND SMALL	EM10425615	4015120425615

Field of detections

Detection range

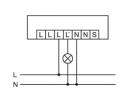
Diagonally (A)

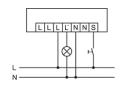
Frontal (B)

Presence area (C)

Ø 4 m

Circuit diagram Circuit diagram





Standard operation

Standard operation with additional control by means of a closing button. If required, the light can be manually switched on or off with the button.

DATA SHEET

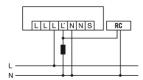


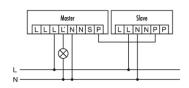
PD-CE 360i/8 WAGO WINSTA

GTIN Item number

EP10510786 4015120510786

Circuit diagram Circuit diagram





An RC filter may be required when connecting inductors (e.g. relays, contactors, ballasts).

The master device controls connected systems according to the programmed settings.

The sole purpose of the slave devices is to register presence and transmit an impulse to the master device when movement is detected.

Caution: a maximum of 10 slave devices may be connected to one master device.