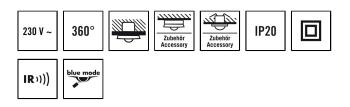
DATA SHEET



PD-C 360i/32 plus

| GTIN |
|---------------|
| 4015120427763 |
| |
| |





Product description

- Presence detector with 360° field of detection for ceiling mounting
- Range of up to 32 m in diameter at a recommended installation height of 3 m for use in offices, classrooms and board rooms, for example, and passageways with natural lighting
- Ideal for use in areas with ceilings of up to 10 m, such as sports halls, warehouses etc.
- 16 A high-performance relay (tungsten pre-contact)
- Default settings ensure immediate operability

Technical data

GENERAL

| Device category | Ceiling-mounted presence detector | |
|--------------------------------|---|--|
| Special product features | Simple programming using remote control with "blue mode" technology | |
| User interface | IR remote control | |
| Remote controllable | \checkmark | |
| Conformity | CE, RoHS, WEEE | |
| Warranty | 5 years | |
| ATTACHMENT | | |
| Installation type | Recessed mounting | |
| Installation position | Ceiling | |
| Installation dimension | Installation depth: 24 mm, Ø 60 mm | |
| Type of connection | Push terminal | |
| Connectable wire cross section | 1,50 - 2,50 mm² | |

HOUSING

| liooonna | |
|---------------------------------|--|
| Dimensions | Height/Depth 70 mm, Ø 108 mm |
| Weight | 140 g |
| Material | UV-stabilised polycarbonate |
| Protection type | recessed-mounted IP20, IP20/IP54 with surface-mounted box (order separately), IP20 as recessed ceiling-mounted version (order installation set separately) |
| Permissible ambient temperature | -25 °C+50 °C |
| Relative humidity | 5 - 93 %, non-condensing |
| Colour | white, similar to RAL 9010 |
| | |

ELECTRICAL VERSION

| Protection class | II |
|---------------------------------|--|
| Nominal voltage | 230 V / 50 Hz |
| Stand-by consumption | < 0.3 W |
| Power consumption | 0,3 W |
| In-rush current | 800 A / 200 µs |
| | |
| SENSORS | |
| Detection angle | 360° |
| Detection range diagonally | Ø 32 m |
| Detection range head-on | Ø 11 m |
| Detection range presence | Ø8m |
| Field of detection | up to 805 m² |
| Range adjustment | mechanically with included cut to size lens mask |
| Recommended installation height | 3 m |
| Max. mounting height | 10 m |
| Light measurement | mixed light |
| | |
| CONTROL | |
| Number of light channels | 1 |
| Number of HLK-channels | 1 |
| Push button input lighting | 1 |
| Push button input HVAC | - |
| Slave input | \checkmark |
| Max. number of slave detectors | 10 |
| Mode | Semi-automatic, Fully automatic |
| Konstantlichtregelung | _ |
| Channel 1 | Lighting |
| Interface | Switching |
| | |

DATA SHEET

PD-C 360i/32 plus



| Item number | GTIN | | |
|------------------------|---------------|---|--|
| EP10427763 | 4015120427763 | | |
| Contact | | make contact / non-floating | |
| Switching capacity cha | nnel 1 | 230 V/50 Hz, 16 AX 2300 W/10 A (cos phi = 1) 1150 VA/5 A (cos phi = 0,5) 600 W LED | |
| Push button input char | inel 1 | \checkmark | |
| Switch-off delay chann | el 1 | 60 s30 min | |
| Channel 2 | | HVAC | |

Switching

| make contact/floating |
|---|
| 230 V AC/2 A, 24 V DC/2 A, Capacitive load/ electronic ballasts max. in-rush current 30 A/20 ms |
| Switching |
| \checkmark |
| |
| yes |
| |

Accessories

Output

| Product designation | Item number | GTIN |
|---------------------------------|-------------|---------------|
| PD-C 360/8 Slave | EP10055379 | 4015120055379 |
| PD-C 360/24 Slave | EP10055386 | 4015120055386 |
| PD-C 360/32 Slave | EP10427770 | 4015120427770 |
| ESY-Pen | EP10425356 | 4015120425356 |
| REMOTE CONTROL MDi/PDi | EM10425509 | 4015120425509 |
| REMOTE CONTROL PDi/USER | EM10425547 | 4015120425547 |
| Mobil-PDi/MDi-universal | EP10433993 | 4015120433993 |
| COMPACT MOUNTING BOX IP20 SM WH | EP10425370 | 4015120425370 |
| COMPACT MOUNTING BOX IP20 SM SR | EP10425387 | 4015120425387 |
| COMPACT MOUNTING BOX IP54 SM WH | EP10425905 | 4015120425905 |
| COMPACT MOUNTING BOX IP54 SM SR | EP10425912 | 4015120425912 |
| COMPACT COVER SET 24/32 SR | EP10425431 | 4015120425431 |
| MOUNTING SET IP20 FM 62 WH | EP10425929 | 4015120425929 |
| BASKET GUARD ROUND LARGE | EM10425608 | 4015120425608 |
| BASKET GUARD ROUND SMALL | EM10425615 | 4015120425615 |
| COMPACT MOUNTING BOX IP54 SM BK | EP10426940 | 4015120426940 |
| COMPACT MOUNTING BOX IP20 SM BK | EP10426933 | 4015120426933 |
| COMPACT COVER SET 24/32 BK | EP00007491 | 4015120007491 |

DATA SHEET



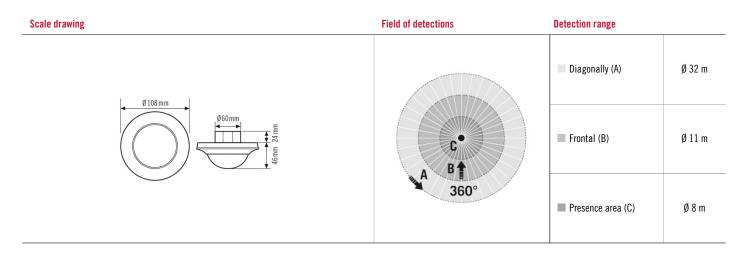
PD-C 360i/32 plus

Item number

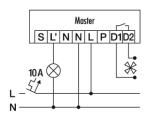
EP10427763

4015120427763

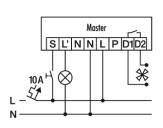
GTIN



Circuit diagram



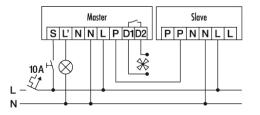
Circuit diagram



Standard operation with additional control by means of a closing button. If required, the light can be manually switched on or off with the button.

Standard operation

Circuit diagram



Master/slave connection:

The master device controls connected systems according to the programmed settings. The sole purpose of the slave devices is to register presence and transmit an impulse to the master

device when movement is detected. Caution: a maximum of 10 slave devices may be connected to one master device.