# **legrand**

128, av. du Maréchal-de-Lattre-de-Tassigny - 87045 LIMOGES Cedex Tel: +33(0)5 55 06 87 87 Fax: +33(0)5 55 06 88 88 www.legrand.com



Page

. . . . . 2

### **RFID keycard reader BUS/SCS**

**1. DESCRIPTION** 

And by removing it:

- Do Not Disturb - Make Up Room

configuration.

configured version)

- indicate someone is in the room

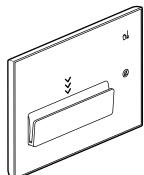
- trigger a "welcome" scenario

- indicate no one is in the room

profile (customer, management, etc).

- trigger a "goodbye" scenario

#### Cat. No(s): 0 487 70/80 FL4649/49W/59



This is an RFID keycard reader (13.56 MHz) located at the entrance to the

It can, by configuration, recognise a scenario associated with the keycard

It indicates and can be used to activate the housekeeping information:

- Extra service, for example picking up laundry (only available on

It has a proximity sensor which can be disabled by configuration: when the device detects an approach, it switches from standby state to active state. The LED brightness level (on standby or active) can also be set by

It can be configured using the MyHOME\_Suite software, which can be downloaded from the website www.homesystems-legrandgroup.com.

The card position is indicated by arrows (illuminated flashing path).

room which can, by inserting an RFID keycard in the appropriate slot:

1. Description1
2. Technical characteristics 1
3. Standards, certifications and markings1
4. Dimensions 1
5. Wiring

6. Installation.....

7. Configured version Cat. No. 0 487 80/FL4659. . 3

## 2. TECHNICAL CHARACTERISTICS

CONTENTS

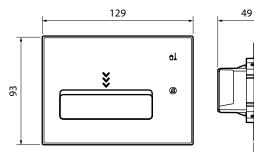
BUS/SCS power supply: Standby consumption: **On-load consumption: RFID frequency:** Operating temperature: Storage temperature: Protection index: Plate and surround colour:

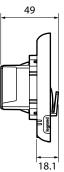
18-27 VDC 12 mA 25 mA 13.56 Mhz 0°C to +40°C -20°C to +70°C IP 20, IK 04 Black Cat. No. 0 487 70/FL4649 or white Cat. No. FL4649W

#### 3. STANDARDS, CERTIFICATIONS AND MARKINGS

EN 60669-2-5 CE marked

#### 4. DIMENSIONS





Front view Rear view 3 ٥Ì  $\left( \right)$ Ø in 2 4

#### Key

- 1. MUR indicator (green LED on = MAKE UP ROOM)
- 2. DND indicator (red LED on = DO NOT DISTURB)
- 3. Keycard slot indicator
- 4. BUS/SCS plug-in connector

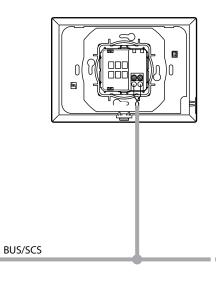
Updated: 24/04/2018

Λ

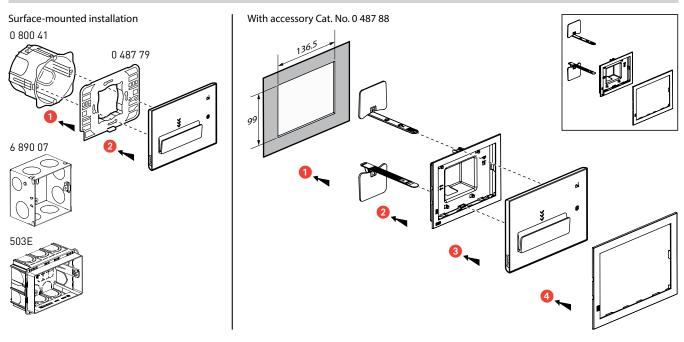
Created: 13/04/2018

1/3

#### 5. CABLING

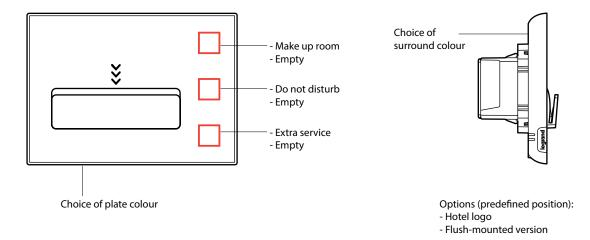


#### 6. INSTALLATION





#### 7. CONFIGURED VERSION CAT. NO. 0 487 80/FL4659



The configurator is available on the following website: www.uxforupscalehotel.legrand.com. The list of pictogram and colour options (plate and surround) can be accessed via the configurator.

