ASTI

RCBOs - Residual current circuit breakers with integral overcurrent protection KZS

Advantages of residual current circuit breakers with integral overcurrent protection KZS - 1M

→ Combining the features of miniature circuit breaker and a residual current circuit breaker, functionally dependent on line voltage (minimum supply voltage 90V)

→ Real contact position indication for easier identification, whether RCBO is in ON or OFF position



→ Energy limiting class 3: highest energy limiting performance for optimal protection of cable insulation and maximally reducing risk of fire and other damage

→ 1-module housing (18 mm), with switched neutral line



→ Clearly marked terminals to ensure appropriate connection



→ Version with operating temperature down to -35° C also available



→ Added protection against any pulsating DC component that can be generated from electrical appliances



→ Sealing possibility



→ In case of overcurrent or differential current, the button moves to the "trip" (middle) position. In case of manual turn off, the button moves to the "off" (lowest) position.

→ All necessary technical and installation information can be found on the front and side of the device





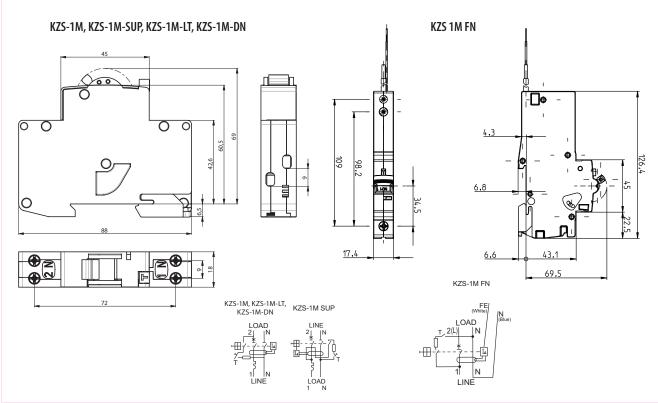
→ The terminals accept not only wires but also time saving busbars

→ Advanced method of mounting enables an easy removal of single RCBO without disconnecting other units from the busbar

Residual current circuit breaker with integral overcurrent protection KZS -1M

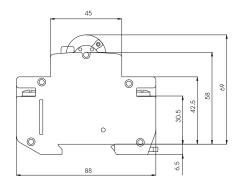
Technical data			
Туре	KZS 1M	KZS 1M DN	KZS 1M FN
Rated voltage U _n	230 V AC		
Rated current I _n	6-25 A	6-25 A	6-45 A
Minimal supply voltage U _{min}		90 V	
Rated frequency f _n		50 Hz	
Rated short-circuit capacity	6.000 A	6.000 A	10.000 A
Back-up fuse	100 A gG		
Tripping characteristic	В, С		
Rated residual current I	10, 30, 100 mA	30 mA	30, 100 mA
Type of residual release	A, AC		
Rated residual making and breaking capacity I	1500A	1500A	4500A
Terminals	1-10 mm², max. 1,5Nm	1-10 mm², max. 1,5Nm	1-25 mm ² / 1-16 mm ²
Terminal screw	M4 (Pozidrive PZ2)	M4 (Pozidrive PZ2)	M5 (Pozidrive PZ2)
Width	18 mm		
Mounting position	any		
Standard	IEC 61009	IEC 61009, EN 50550	IEC 61009-1 / 61009-2
Length of neutral conductor	-	-	600 mm
Operating temperature	-25°C +40°C		

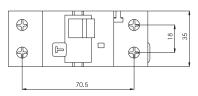
Voltage [V]	KZS 1M DN Tripping time [s]
255	/
275	3s <t<15s< td=""></t<15s<>
300	1s <t<5s< td=""></t<5s<>
350	0,25s <t<0,75s< td=""></t<0,75s<>
400	0,07s <t<0,20s< td=""></t<0,20s<>



Residual current circuit breaker with integral overcurrent protection KZS-2M

Technical data			
Туре	INST	G/KV	
Rated voltage U _n	230	/ AC	
Rated current I	6-40 A	4-40A	
Rated frequency f _n	50/6	0 Hz	
Rated short-circuit capacity	10.00	00 A	
Back-up fuse	100 A gG		
Tripping characteristic	В, С		
Туре	A, AC		
Rated residual current $I_{\Delta n}$	10, 30, 100, 300, 500 mA	30 mA	
Peak withstand current	250 A	3 kA	
Rated residual making and breaking capacity $I_{\Delta m}$	10.000A		
Terminals	1-25 mm², max. 3Nm		
Terminal screw	M5 (Pozidrive PZ2)		
Width	36 mm		
Mounting position	any		
Resistance to vibrations acc. to IEC 60068-2-7	5g (10,60 & 500Hz)		
Standard	IEC 61009,	EN 61009	



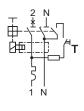


Conductor cross- section	Number of single conductors, rigid, single-wire CU conductor				
[mm ²]	1	2	3	4	5
1,5	✓	✓	✓	✓	×
2,5	✓	✓	✓	×	×
4	✓	✓	✓	×	×
6	✓	✓	×	×	×
10	✓	✓	×	×	×
16	✓	×	×	×	×
25	✓	×	×	×	×

Remark: When you use more than 2 cables you have to be
careful how those cables are inserted, due to insure proper
presure on each cable

Conductor cross- section	flexibl	Numbe e Cu con		gle cond withou		ferrule
[mm²]	1	2	3	4	5	6
1,5	✓	✓	✓	✓	✓	✓
2,5	✓	✓	✓	✓	✓	✓
4	✓	✓	✓	✓	✓	✓
6	✓	✓	✓	×	×	×
10	✓	✓	×	×	×	×
16	✓	×	×	×	×	×
25	✓	×	×	×	×	×

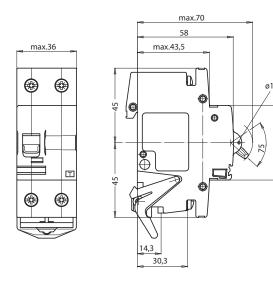
Combination of rigid single-wire and flexible multi-wire Cu conductors is not allowed





Residual current circuit breaker with integral overcurrent protection KZS-R

Technical data	
Rated Voltage U	230 V
Rated Current I	6-32A
Rated frequency	50/60Hz
Rated insulation Voltage U _i	240V
Rated short-circuit capacity	10kA
Max back-up fuse	gG 100A
Tripping characteristic	B & C
Туре	A
Rated residual current I _{Dn}	10, 30mA
Rated residual making and breaking capacity $I_{\rm Dm}$	10.000 A
Peak withstand current	250A (8/20ms) surge current proof
Rated impulse withstand voltage U_{imp}	4kV (1.2/50ms)
Electrical isolation	> 4mm contact space
Insulating class	VDE 0110
Mechanical endurance (cycles)	> 10.000
Electrical endurance (cycles)	> 3.000
Standards	IEC/EN 61009
Frame size	45mm
Device height	70 mm (DIN rail acc to EN60715)
Device width	36 mm (2 Module units)
Degree of protection	IP 20
Upper and lower terminals	open mounted/lift terminals
Terminal capacity	1-25mm ²
Terminal screw	M5 (Pozidrive PZ2)
Terminal torque	max 2Nm
Busbar thickness	0.8 - 2mm
Operating temperature	- 25°C + 40°C
Storage and transport temperature	- 40°C + 70°C
Resistance to climatic conditions	IEC/EN 61009
Contact position indicator	mechanical red/green
Supply posibility	top or bottom





Auxiliary signal switch PS/SS KZS-R

Technical data	
Rated voltage	230V AC/DC, 110V DC
Rated current	6A (230V AC); 1A (110V DC); 0,5A (220V DC)
Rated frequency	50/60Hz, DC
Index of protection	IP 20 (IP 40)
Terminals	max. 1.5mm², max 0.8Nm
Ambient temperature	max. 35°C
Storage temperature	max40°C to +70°C
Contacts	1x NC , 1x NC/NO
Mounting position	any
Standards	EN 62019





NO - Normally open contact --> during the activation it makes a contact

NC - Normally closed contact --> during the activation it brakes the contact

1 - contact

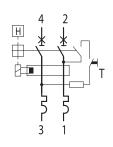
0 - without a contact

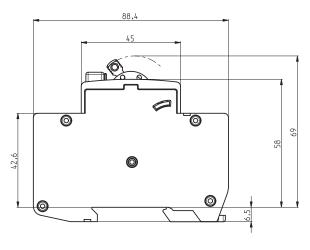
AUX switch	status of the breaker		
connections	ON	OFF	
11-14 NO	1	0	
11-12 NC	0	1	
21-22 NC	0	1	

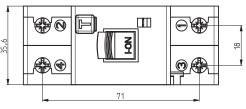
Signal switch	status of the breaker		
	ON	overcurrent	
connections			trip
11-14 NO	1	1	0
11-12 NC	0	0	1
21-22 NC	0	0	1

Residual current circuit breaker with integral overcurrent protection KZS-2M 2p

Technical data	
Rated voltage U _n	230 V AC
Rated current I	6-25 A
Rated frequency f _n	50 Hz
Rated short-circuit capacity	10.000 A
Back-up fuse	100 A gG
Tripping characteristic	B, C
Туре	A
Rated residual current I	30, 100 mA
Rated residual making and breaking capacity I _{Am}	1500A
Terminals	1-25 mm ² , max. 3Nm
Terminal screw	M5 (Pozidrive PZ2)
Width	36 mm
Mounting position	any
Resistance to vibrations acc. to IEC 60068-2-7	5g (10,60 & 500Hz)
Standard	IEC 61009, EN 61009



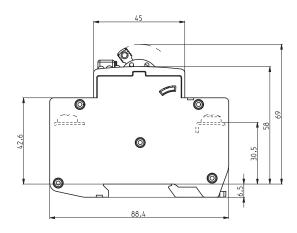


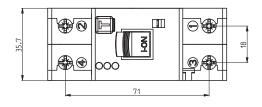


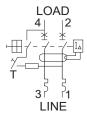


Residual current circuit breaker with integral overcurrent protection with LED status signalisation KZS 2M2p EDI

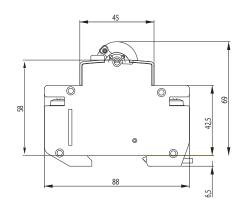
Technical data	
Rated voltage U _n	~230 V AC
Rated current I _n	6-25 A
Rated frequency f _n	50 Hz
Minimal supply voltage U _{min}	90 V
Min. LED operating voltage \mathbf{U}_{\min}	150 V
Rated short-circuit capacity	10.000 A
Back-up fuse	100 A gG
Tripping characteristic	B, C
Energy limiting class	3
Type of residual release	A
Rated residual current I	30 mA
Rated residual making and breaking capacity I	1500A
Index of protection	IP20
Overvoltage category	III
Ambient temperature	-25 °C +40 °C
Storage temperature	-40 °C +70 °C
Mounting position	any
Terminals	1-25 mm ² , max. 3 Nm
Terminal screw	M5 (Pozidrive PZ2)
Width	36 mm
Resistance to vibrations acc. to IEC 60068-2-7	5g (10,60 & 500Hz)
Standard	IEC 61009-2, IEC 61009-1

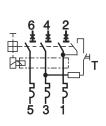






Residual current circuit breaker with integral overcurrent protection KZS-4M 3p





Technical data	
Rated voltage U _n	~400 V AC
Rated current I	6-32 A
Rated frequency f _n	50/60 Hz
Rated short-circuit capacity	10.000 A
Back-up fuse	100 A gG
Tripping characteristic	B, C
Туре	AC, A
Rated residual current I_{Δ_n}	30, 100, 300, 500 mA
Rated residual making and breaking capacity $\mathbf{I}_{\Delta m}$	4500A
Terminals	1-25 mm ² , max. 3 Nm
Terminal screw	M5 (Pozidrive PZ2)
Width	72 mm
Mounting position	any
Standard	EN 61009-1

70,6	

Conductor cross- section	Number of single conductors, rigid, single-wire CU conductor				
[mm ²]	1	1 2 3 4			
1,5	✓	✓	✓	✓	×
2,5	✓	✓	✓	×	×
4	✓	✓	✓	×	×
6	✓	✓	×	×	×
10	✓	✓	×	×	×
16	✓	×	×	×	×
25	✓	×	×	×	×

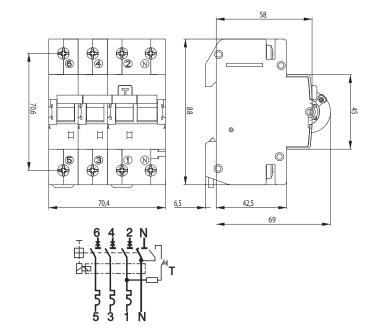
Remark: When you use more than 2 cables you have to be careful how those cables are inserted, due to insure proper presure on each cable

Conductor cross- section	flexibl		er of sing			ferrule
[mm²]	1	2	3	4	5	6
1,5	✓	✓	✓	✓	✓	✓
2,5	✓	✓	✓	✓	✓	✓
4	✓	✓	✓	✓	✓	✓
6	✓	✓	✓	×	×	×
10	✓	✓	×	×	×	×
16	✓	×	×	×	×	×
25	✓	×	×	×	×	×

Combination of rigid single-wire and flexible multi-wire Cu conductors is not allowed

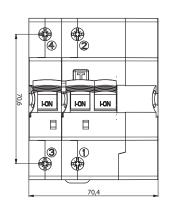
Residual current circuit breaker with integral overcurrent protection KZS-4M 3p+N

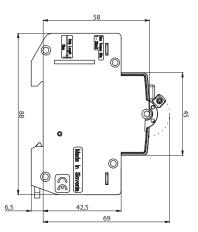
Technical data	
Rated voltage U _n	~400 V AC
Rated current I	6-32 A
Rated frequency f _n	50/60 Hz
Rated short-circuit capacity	6.000 A
Back-up fuse	100 A gG
Tripping characteristic	B, C
Туре	AC, A
Rated residual current I	30, 100, 300, 500 mA
Rated residual making and breaking capacity I	4500A
Terminals	1-25 mm ² , max. 3 Nm
Terminal screw	M5 (Pozidrive PZ2)
Width	70 mm
Mounting position	any
Standard	EN 61009-1

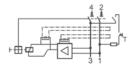


Residual current circuit breaker with integral overcurrent protection KZS-4M 2p B-type

Technical data	
Electrical	
Rated voltage U	230 V AC
Rated current I	6, 10, 13, 16, 20, 25, 32, 40 A
Rated Insulation voltage U _i	440 V
Peak withstand current	3kA (8/20ms) surge current proof
Electrical isolation	> 4mm contact space
Rated residual operating current I	30, 100, 300mA
Rated short-circuit capacity	10kA
Maximum back-up fuse	100A gG
Isolation class	В
Standard	IEC/EN 61009-1, IEC/EN 62423
Mechanical endurance	20.000
Electrical endurance	10.000
Mechanical	
Frame size	45mm
Device height	69 mm
Device width	70 mm
Degree of protection	IP20
Upper and lower terminals	open mounted/lift terminals
Terminal capacity	1-25 mm ²
Terminal screw	M5 (Pozidrive PZ2)
Terminal torque	max 3,0 Nm
Operating temperature	-25°C +60°C
Storage and transport temperature	-40°C +70°C
Resistance to climatic conditions	IEC/EN 61009
Contact position indicator	mechanical red/green
Supply possibility	Top or bottom









Auxiliary switch PS KZS-2M/4M

Technical data	
Function	Auxiliary Switch
Rated voltage	230V AC/DC, 110V DC
Rated current	6A (230V AC); 1A (110V DC); 0,5A (220V DC)
Rated frequency	50/60Hz, DC
Index of protection	IP 20 (IP 40)
Terminal capacity	1,5mm ²
Terminal Screw	M3 PH1
Terminal torque	max 0,5Nm
Ambient temperature	-25°C to +40°C
Storage temperature	-40°C to +70°C
Contacts	1x NC , 1x NC/NO
Mounting position	any
Standards	EN 62019

12-0-	
14 -0	<u></u>
22 -0	X
_	$\bigvee _{11}$

AUX switch	status of the breaker	
connections	ON	OFF
11-14 NO	1	0
11-12 NC	0	1
21-22 NC	0	1

- NO Normally open contact --> during the activation it makes a contact
- NC Normally closed contact --> during the activation it brakes the contact
- 1 contact
- 0 without a contact

Suitable for use with:		
Туре	Suitable	
KZS-1M	×	
KZS 1M-FN	×	
KZS-2M	✓	
KZS-2M2p	×	
KZS-4M 3p	✓	
KZS-4M 3p+N	✓	
KZS-4M2p	×	
KZS-R	×	

